

POLICY MONITORING AND RESEARCH CENTRE WEDNESDAY 7TH JUNE 2017 SIAVONGA



OPENING REMARKS

POLICY MONITORING AND RESEARCH CENTRE

75 87

98

865

67.632

2333.452 12.543

05.89A

About PMRC

- Unlocking Zambia's Potential
- To support Government machinery in recommending policy and procedures to ensure effective delivery of a national agenda.

345

Anti Corruption Commission mandate through:

2



1 Investigations and prosecutions of suspected offenders

 Targeted approach to the Ministries with the most significant financial losses, prioritisation



Establish corruption prevention mechanisms

 Process by type of violation against The Financial Regulations Act (unvouchered expenditures, failure to follow procurement procedures, misapplication of funds etc...)



- 3 Mobilise support and enlighten the citizenry of Zambia through community education programs
 - Targets + Process = Communicate progress and successes.

INTRODUCTION

POLICY MONITORING AND RESEARCH CENTRE

15

87

98

865

44 g

Why did PMRC undertake this research

67.632

98.232


2333.452 12.543


55.896

Overview of PMRC's research on the Auditor General Report:

U.SZ


69.32






Auditor General Report Analysis





Constituency Development Fund Policy Analysis



Parastatals Policy Analysis



How was data collection and analysis approached?



Outline of the presentation

All publications available online: www.pmrczambia.com

234

54.345



OVERVIEW OF AUDITOR GENERAL REPORT 2014 - 2015

66.232

20 1

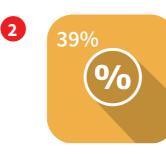
1 ZMW 359 Million

3

2)

1349.234

343.567



AUDIT QUERY AMOUNTS

• Total amount of money under query each year in the Auditor General Report

232.345

424.222

3513.567

288.456. 499 221

POLICY MONITORING AND RESEARCH CENTRE

PERCENTAGE OF AVAILABLE FUNDS UNDER QUERY

 The amount of money under query compared to the budget released plus any previous years funds carried over

QUERIES ACCORDING TO CATEGORY

- Different types of queries such as failure to follow certain processes or regulations, using funds for the wrong purpose or failing to account for certain amounts
- Allows identification of root cause and ability to address this

Unvouched Expenditure Irregular Payments

OVERVIEW OF AUDITOR GENERAL REPORT 2014 - 2015

511.445

732.243



POLICY MONITORING AND RESEARCH CENTRE

15

87

98'

865

449

870

 (\triangleright)

67.632

98.232

12.543

55.896

3341 21

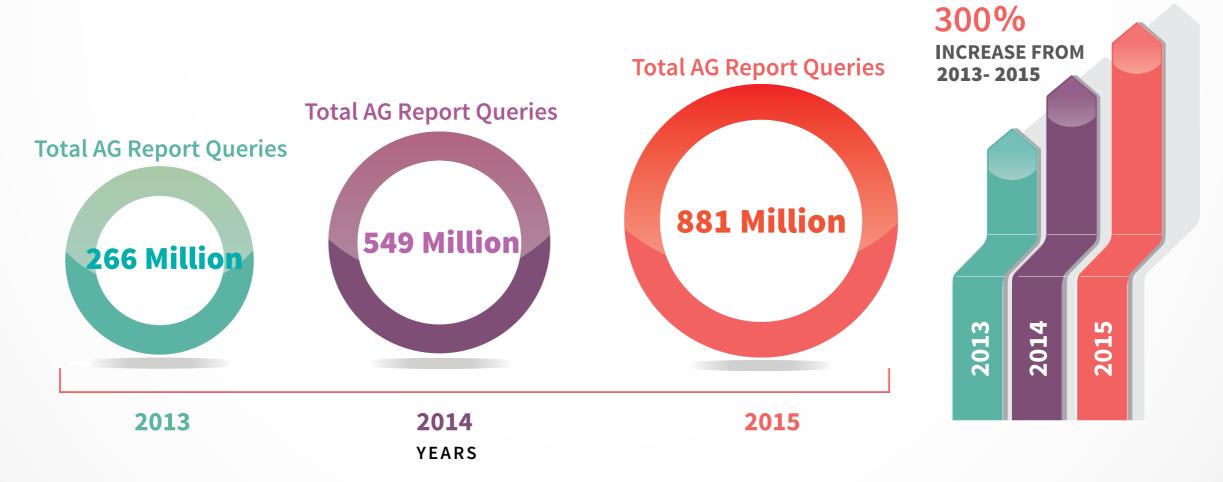
2333.452

OVERVIEW OF AUDITOR GENERAL REPORT 2013 - 2015

01.022

69.321

TOTAL AG REPORT QUERIES (ZMW) 2013 - 2015



41.234

54.345

Source: Adapted by Policy Monitoring and Research Centre (PMRC), 2017

(3)

OVERVIEW OF AUDITOR GENERAL REPORT 2014 - 2015

-0-

POLICY MONITORING AND RESEARCH CENTRE

499 27

1349 ว

343

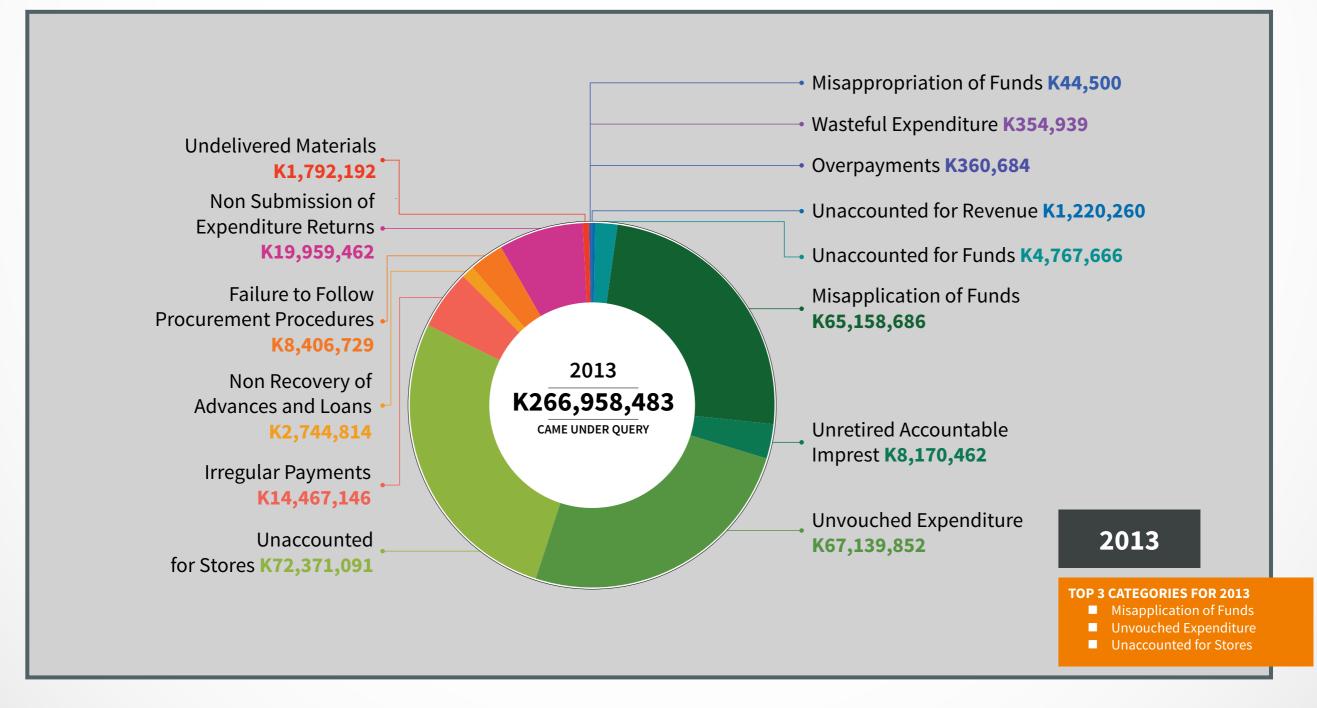
2224

OVERVIEW OF AUDITOR GENERAL REPORT 2013

67.632

98.232

 (\checkmark)



981.321

335.234

OVERVIEW OF AUDITOR GENERAL REPORT 2013

4)

 (\succ)

POLICY MONITORING AND RESEARCH CENTRE

ť00.456

499.22

1349 ว

343

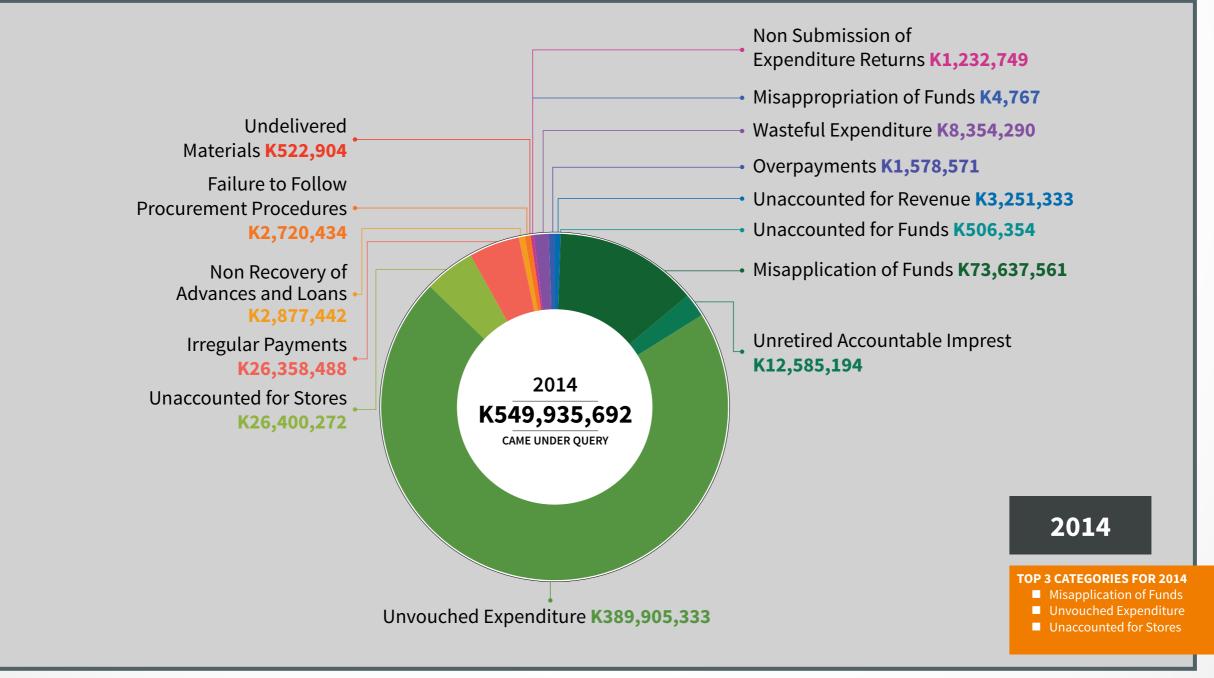
22.24

OVERVIEW OF AUDITOR GENERAL REPORT 2014

67.632

98.232

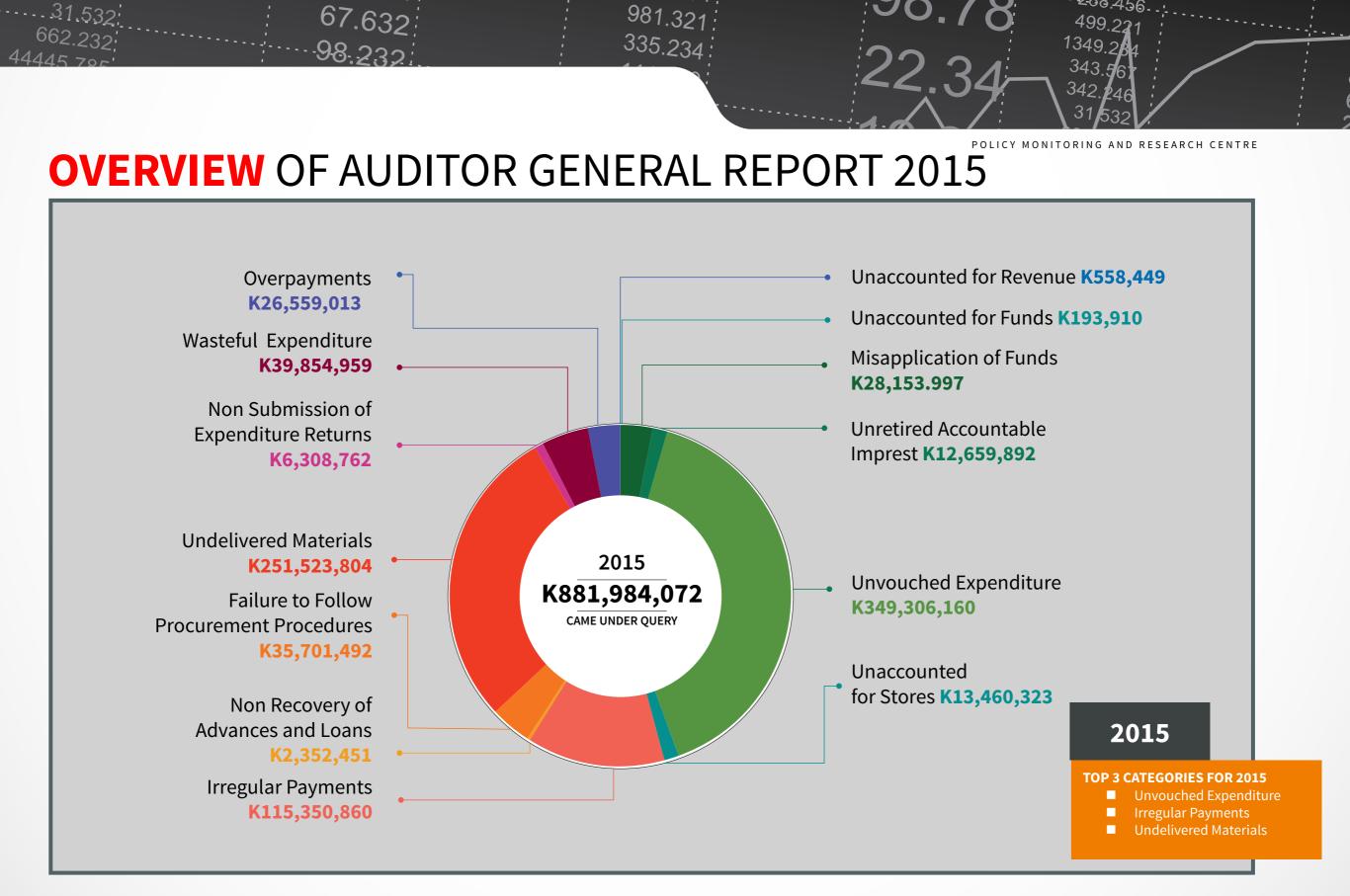
 (\checkmark)



981.321

335.234

OVERVIEW OF AUDITOR GENERAL REPORT 2014



OVERVIEW OF AUDITOR GENERAL REPORT 2015

(6)

 (\checkmark)

TOP THREE QUERIES FOR 2015

41.332

44445.785

 (\checkmark)

POLICY MONITORING AND RESEARCH CENTRE

UNVOUCHED EXPENDITURE

335.23

Unvouched expenditure: remained almost the same between 2014 and 2015 standing at 389,905, 333 and 349,306,160 respectively. The query accounted for **39.6% of the total 881million** under query.

КЗ49,306,160м IS 39.6% OF 881 MILLION



TOP THREE QUERIES FOR 2015

.98.23;

41.332

POLICY MONITORING AND RESEARCH CENTRE

IRREGULAR PAYMENTS

335.2

Irregular payments: the 2015 report reveals that K115, 350,860 came under query which is the highest in the last three years as compared to 2014 and 2013 which were at K26,358,488 and K14,467,146 respectively. Irregular payments accounted for **13% of the K881million.**

NOTABLY, The report reveals that The Ministry of General Education paid out rural and remote hardship allowances amounting to K8.319,244 to 1185 offices who were working in stations that did not qualify for the allowances and K8,902,784 housing allowance was paid to 2352 officers who were accommodated in Government Quarters.



K115,350,860M

RURAL AND REMOTE HARDSHIP ALLOWANCE

К8,319,244м

WAS PAID OUT TO 1,185 OFFICES THAT DID NOT QUALIFY

K8,902,784M

WAS PAID OUT TO 2,352 OFFICERS WHO ACCOMMODATED IN GOVERNMENT QUARTERS

TOP THREE QUERIES FOR 2015

TOP THREE QUERIES FOR 2015

.98.232

41.332

44445 785

 (\checkmark)

POLICY MONITORING AND RESEARCH CENTRE

UNDELIVERED MATERIALS

335,23

Undelivered materials: this query presented an escalated increase compared to the other years under review. It was recorded to have been the highest increase from K522,904 in 2014 to K251,523,804 in 2015. Undelivered materials amount to **28.5% of the K881million.**

NOTABLY, The Zambia Police Service had query issues of undelivered material, the service paid an amount of K299,000 to Veticas solutions limited for supply of one Explosive tracer particulate and vapour in 2012, by the time of the Audit the Item had not been Delivered. In the second query in December 2015, the service paid Pansa Diesel Services K265,000 for supply and delivery of one advanced Digital Diesel Test Bench. By August during the Audit the Goods had not yet been delivered.



K251,523,804_M▲

IS 28.5% OF 881 MILLION

K299,000

WAS PAID FOR SUPPLY AND DELIVERY

DIGITAL DIESEL TEST BENCH

K265,000 WAS PAID FOR SUPPLY AND DELIVERY

TOP THREE QUERIES FOR 2015

PMRC RECOMMENDATIONS

.027

POLICY MONITORING AND RESEARCH CENTRE

75 87

98

865

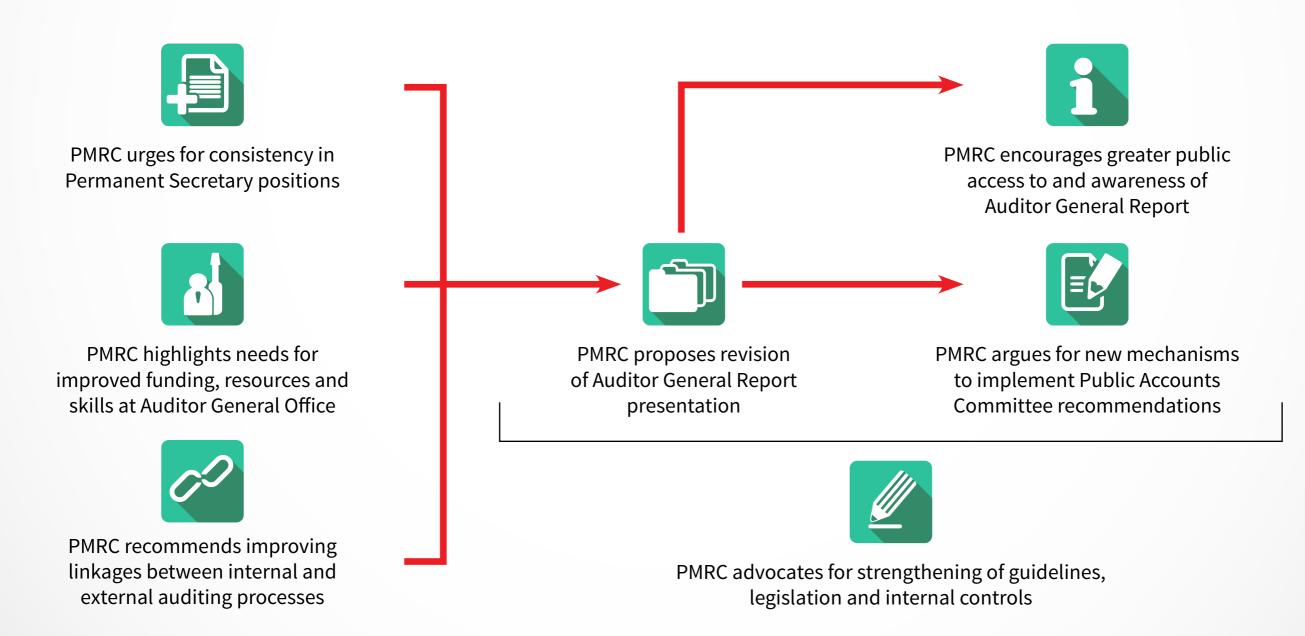
44 g

67.632

98.232

2333.452

12.543 55.896



PMRC RECOMMENDATIONS

10

PMRC RECOMMENDATIONS AND YOU

 \checkmark

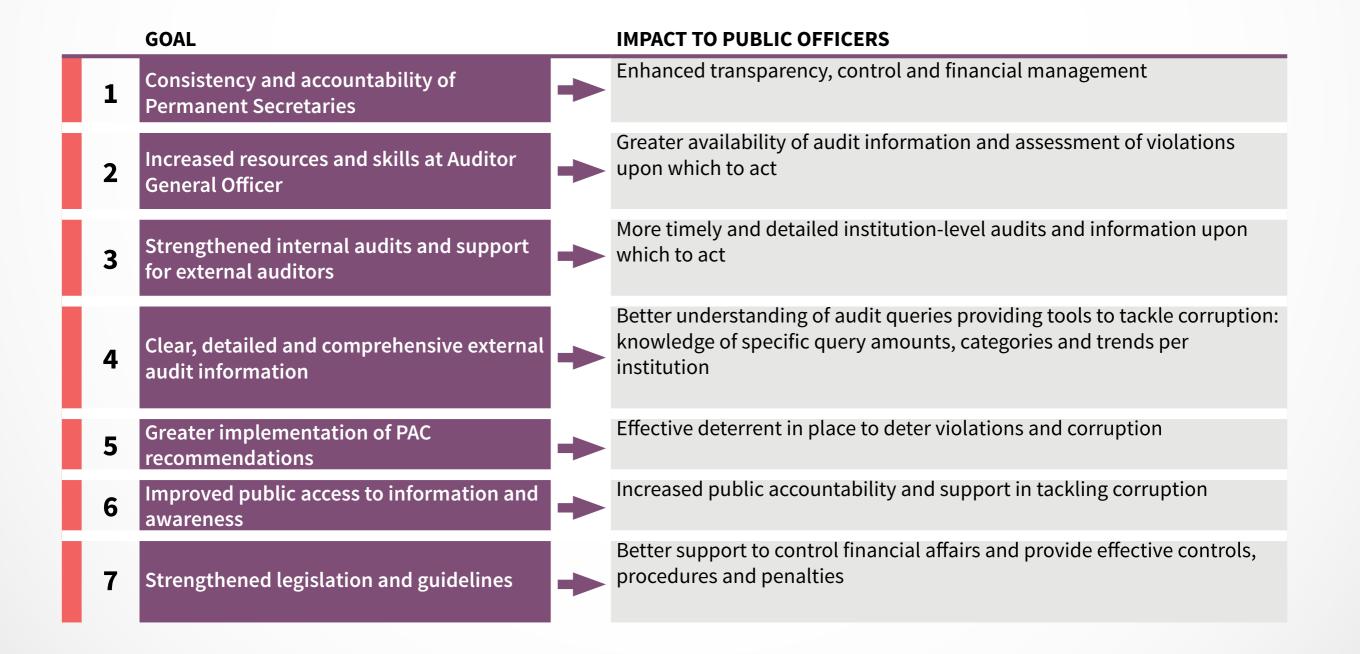
POLICY MONITORING AND RESEARCH CENTRE

6-34-3

9631 9830 8693

'·<00

77.218 3.682



PMRC RECOMMENDATIONS AND YOU

THE ROLE OF PUBLIC OFFICERS

89 334

 \frown

-

-

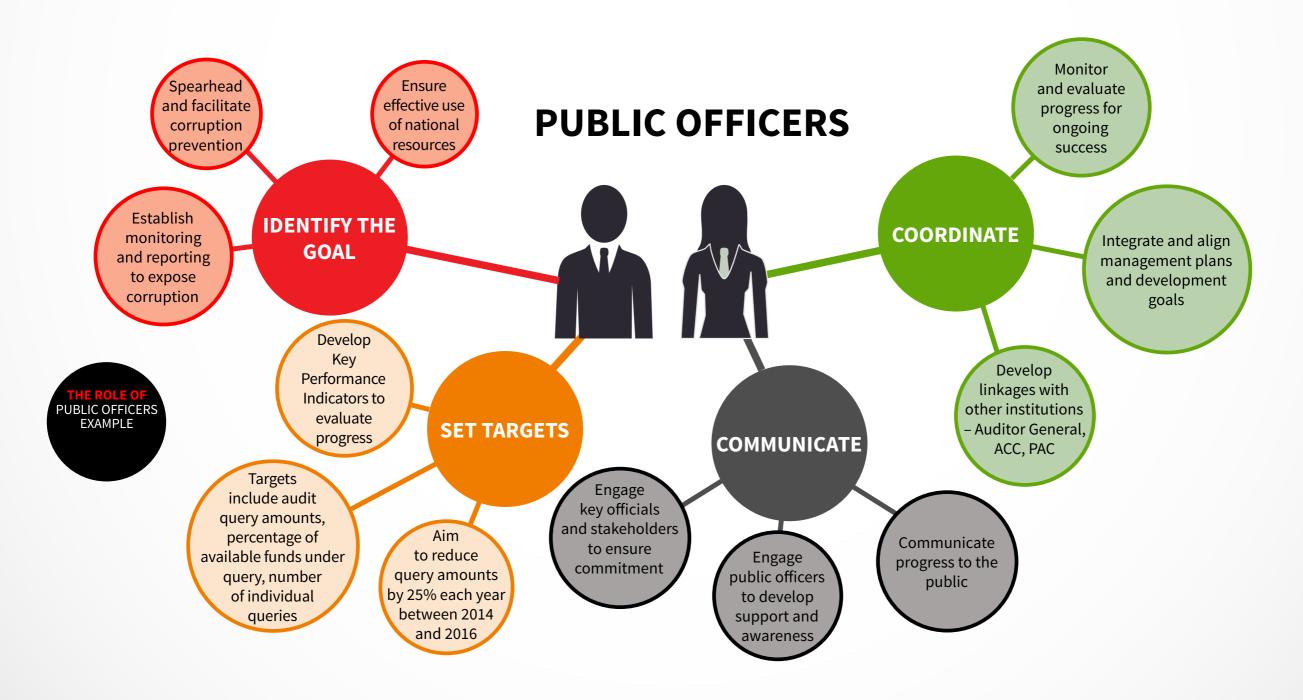
-

POLICY MONITORING AND RESEARCH CENTRE

87.322

12

·6·34·3



974.466

988

THE ROLE OF PUBLIC OFFICERS

FUTURE MANAGEMENT

POLICY MONITORING AND RESEARCH CENTRE

87.322

KEY PERFORMANCE INDICATORS

WHAT ARE KPIs?

Performance measurement to evaluate progress or success of an activity



Goal = Zero Audit Queries by 2016

Targets identified for each Ministry based on Auditor General Report 2012



6-34-3

9830

Aim to reduce query amounts by 25% each year between 2013 and 2015

MINISTRY OF EDUCATION, SCIENCE, VOCATIONAL TRAINING AND EARLY EDUCATION

Example:

YEAR	Allocated Budget (in AG Report)	Budget Released (plus budget carried over from previous year	Percentage of Budget Released	Audit Query Amount	Percentage of Available Funds Under Query	No. of Individual Queries
2012	5,352,686,354	4,894,393,895	91.44%	556,206,909	11.36%	40
2013	6.69 billion	6.26 billion	93.58%	417,155,182	8.52%	30
2014	8.36 billion	8 billion	95.72%	278,103,455	5.68%	20
2015	10.04 billion	9.82 billion	97.86%	139,051,727	2.84%	10
2016	13.06 billion	13.06 billion	100%	0	0%	0
PMRC PROJECTIONS						



CONCLUSION

 (\checkmark)

61.323

POLICY MONITORING AND RESEARCH CENTRE

Goal of PMRC to make audit information meaningful for key institutions and promote transparency and accountability in the use of public resources

·VV.4Z3

882.118

909.123

- Significant progress and initiatives already underway in improving financial management and control
- Need for increased focus and implementation of Integrity Committees armed with information and resources to prevent corruption
- Need for coordination, integration and communication between key actors such as the Auditor General Office, Accountant General, Public Accounts Committee, Anti-Corruption Commission
- Focus on future management, aligning of roles and responsibilities, and development of goals and targets achieve
- Contribute to sustainable national development and poverty reduction through ensuring public resources are used effectively and efficiently

CONCLUSION

END...

THANK YOU

Unlocking Zambia's Potential

Response to this presentation can be sent to: info@pmrczambia.net

Policy Monitoring and Research Centre (PMRC) Plot No. 36c Sable Road, Kabulonga, Lusaka, Zambia Private Bag KL 10 Tel: +260 211 269 717 | +260 979 015 660

www.pmrczambia.com



